# SREE BUDDHA COLLEGE OF ENGINEERING Institutional Survey for UG Programme



Sree Buddha College of Engineering has developed a survey to address the effectiveness of the available Facilities for the UG engineering program. The College is deeply committed to continuous quality improvement and this survey is an integral part of the assessment process.

## Sample Online Format of Survey

### Header >>



## **Questionnaire**



INSTITUTION SURVEY FOR UG PROGRAM				
*Req	uired			
Sre	ee Buddha College of Engineering [Institutional Survey]			
Na	me of Department *			
	Mechanical Engineering			
	Civil Engineering			
	Computer Science Engineering			
	Electrical and Electronics Engineering			
	Electronics and Communication Engineering			
	BioTechnology and BioChemical Engineering			

### RATING OF INSTITUTIONAL FACILITIES AND RESOURCES

Please rate the following questionnaire. Tick the appropriate box. Ratings Provided are: Excellent -5; Very Good- 4; Good-3; Fair 2; Poor -1

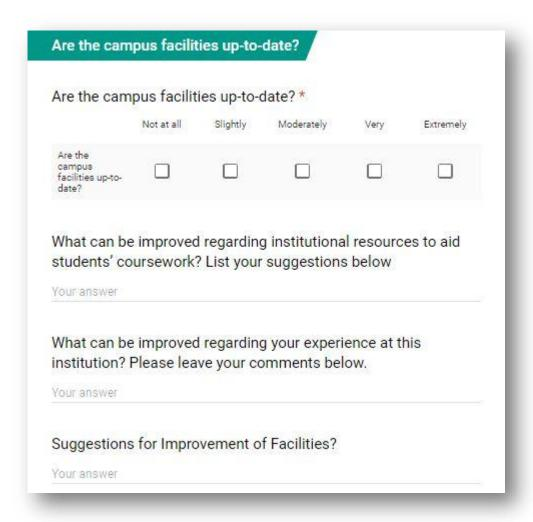
General Feedback : Ratings Provided are: Excellent -5 ; Very Good- 4; Good-3; Fair-2; Poor -1 \*

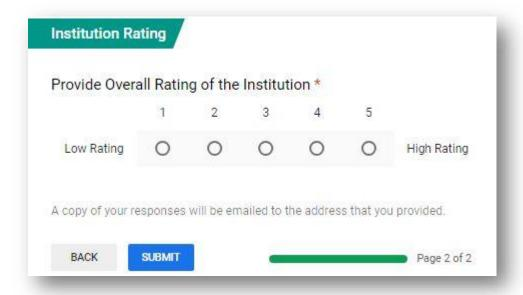
	5	4	3	2	1
Convenience of College schedule (Time Table)	0	0	0	0	0
Helpfulness of the teaching staff	0	0	0	0	0
Helpfulness of the administrative office staff	0	0	0	0	0
Attitude of the Non teaching staff towards students	0	0	0	0	0
Library Facilities and Services	0	0	0	0	0
Laboratory facilities	0	0	0	0	0
Class rooms: Infrastructure	0	0	0	0	0
Classrooms: Cleanliness	0	0	0	0	0

Computer facilities	0	0	0	0	0
Internet facilities	0	0	0	0	0
Cleanliness and Ambience of Campus	0	0	0	0	0
Toilets: Availability and maintenance	0	0	0	0	0
Availability of drinking water.	0	0	0	0	0
Hostel facilities	0	0	0	0	0
Sport facilities	0	0	0	0	0
Gymnasium facilities	0	0	0	0	0
Functioning of N.S.S.	0	0	0	0	0
Cultural activities	0	0	0	0	0
Extra-Curricular/ Student support activities	0	0	0	0	0
Competitions organized (Arts)	0	0	0	0	0
Student Clubs	0	0	0	0	0
Functioning of Departmental Associations:	0	0	0	0	0
Functioning of placement cell	0	0	0	0	0

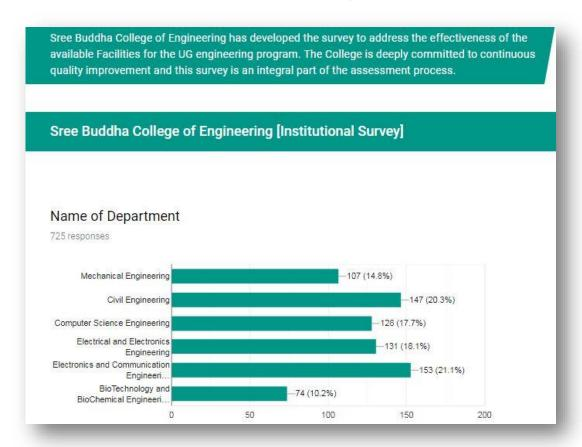
Mechanism to redress the grievances of students.	0	0	0	0	0
The practice of conduct the examinations	0	0	0	0	0
Health Care Centre facility	0	0	0	0	0
Transportation Facility	0	0	0	0	0
Parking facility	0	0	0	0	0
Canteen facility	0	0	0	0	0
Mess facility	0	0	0	0	0
Counseling facility	0	0	0	0	0
Office Facilities	0	0	0	0	0
Mechanism for preventing ragging	0	0	0	0	0

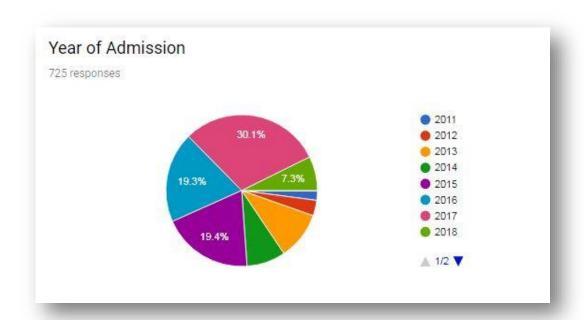
How often d	lo you use	the campi	us facilities	?*	
	Never	Rarely	Monthly	Weekly	Daily
How often do you use the campus facilities?					
How often d	lo vou uco	the campi	ie library2 *	5	
now often d	Never Never	Rarely	Monthly	Weekly	Daily
How often do				- 12 - 25	

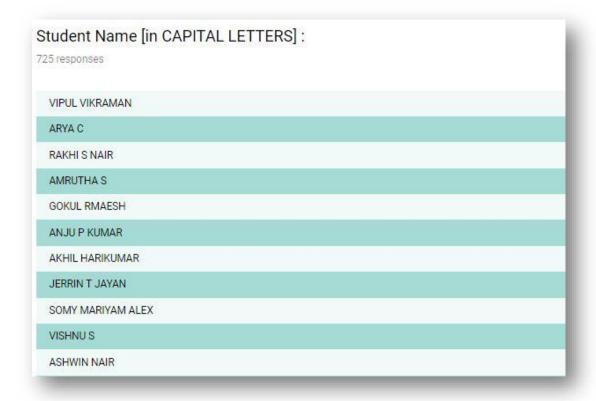




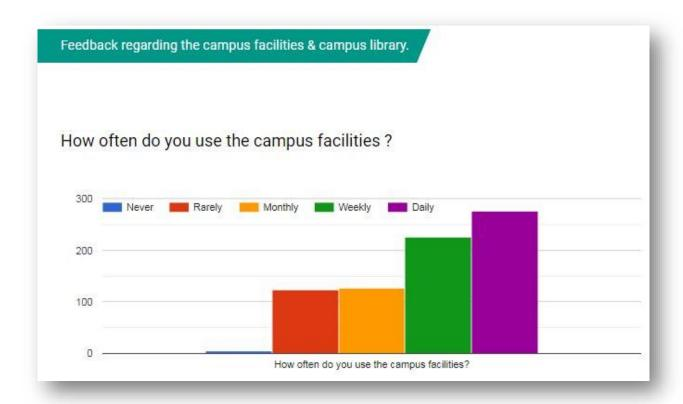
# Feedback Responses

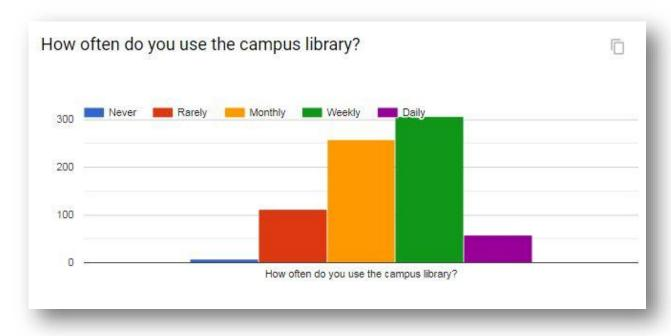


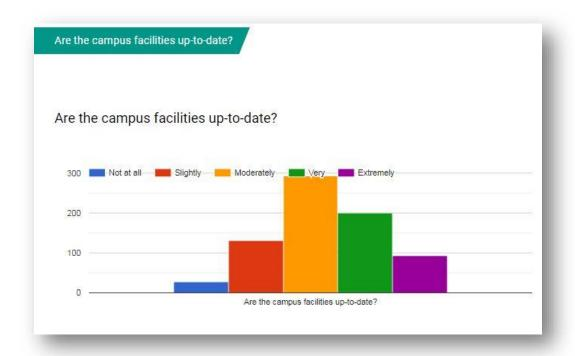




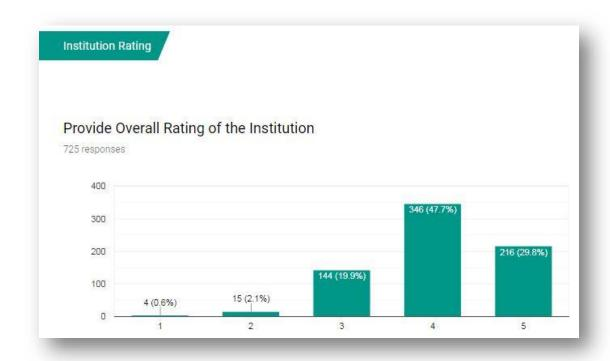












After getting Overall responses<sub>[data till 27 March 2019; 3.00PM IST]</sub> regrading the rating of Institution, The following data has been obtained.

**Total Responses: 725** 

 5 Star rating
 : 216 responses(29.8%)

 4 Star rating
 : 346 responses(47.7%)

 3 Star rating
 : 144 responses(19.9%)

 2 Star rating
 : 15 responses(2.1%)

 1 Star rating
 : 4 responses(0.6%)

## **Facilities Consolidated Feedback**

Convenience of College schedule (Time Table)	=4.15/5= 83%
Helpfulness of the teaching staff	= 4.38/5=88%
Helpfulness of the administrative office staff	= 4.03/5=81%
Attitude of the Non teaching staff towards students	=4.3/5=86%
Library Facilities and Services	=4.53/5=91%
Laboratory facilities	=4.42/5 =88%
Class rooms: Infrastructure	=4.21/5=84%
Classrooms: Cleanliness	=4.25/5=85%
Computer facilities	=4.41/5=88%
Internet facilities	=4/5=80%
Cleanliness and Ambience of Campus	=4.44/5=89%
Toilets: Availability and maintenance	=4.08/5=82%
Availability of drinking water.	=4.04/5=81%
Hostel Facilities	=4.15/5= 83%
Gymnasium facilities	=3.61/5=72%
Functioning of N.S.S.	=4.41/5=88%
Cultural activities	=4.14/5=83%
Extra-Curricular/ Student support activities	=3.91/5=78%
Competitions organized (Arts)	=3.97/5=79%
Student Clubs	=3.88/5=78%
Functioning of Departmental Associations	=4.21/5=84%
Functioning of placement cell	=3.99/5=80%
Mechanism to redress the grievances of students	=3.99/5=80%
The practice of conduct the examinations	=4.36/5=87%
Health Care Centre facility	=3.95/5=79%
Transportation Facility	=4.23/5=85%
Parking facility	=4.2/5=84%
Canteen facility	=4.26/5=85%
Mess facility	=4.15/5=83%
Counselling facility	=3.94/5=79%
Office facilities	=4.06/5=81%
Mechanism for preventing ragging	=4.26/5=85%